Pattern of stalin use in several Hospitals in Jakarta. A cross sectional study

by Abraham Simatupang

Submission date: 02-Jun-2020 04:14PM (UTC+0700)

Submission ID: 1336423439

File name: NOFSTATINUSEINSEVERALHOSPITALSINJAKARTA.ACROSSSECTIONALSTUDY.pdf (1.01M)

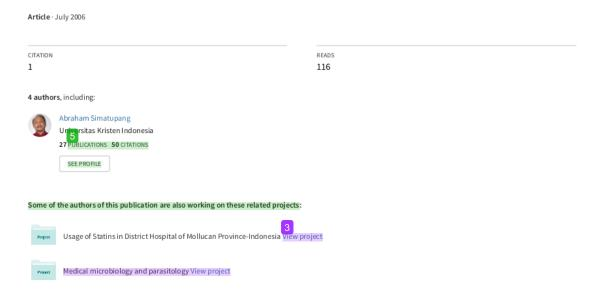
Word count: 3695

Character count: 20238



6 See discussions, stats, and author profiles for this publication at: https://www.researchgate.net/publication/249334498

Pattern of statin use in several Hospitals in Jakarta. A cross sectional study





Pattern of statin use in several Hospitals in Jakarta. A cross sectional study

Abraham Simatupang¹, Adenan Irianto², Waldemar Simanjuntak³, Sahala

Panggabean⁴ ¹Department of Pharmacology and Teaching Hospital, Christian University of Indonesia School of Medicine, Jakarta

²Pantai Indah Kapuk Hospital, Jakarta

³Pertamina General Hospital, Jakarta

*Department of Internal Medicine and Teaching Hospital, Christian University of Indonesia School of Medicine, Jakarta.

KEYWORDS

statins; efficacy; hypercholesterolemia; drug combination

ABSTRACT

A preliminary, cross-sectional study on the pattern of statins use in three hospitals in Jakarta was conducted to see the responder rate of the patients who took statins. Data were taken from the Medical Records from May-July 2004 of each hospital. The inclusion criteria were outpatients diagnosed with dyslipidemia treated with statins either as first choice or add-on therapy to the other lipid-lowering drugs given. Two hundred and forty three cases were recorded during the 3-month period of examination, 127 male and 116 female. The average age of both group of patients were 56 \pm 12 years (male) and 55 \pm 12 years (female). The most commonly used statins as first choice and as add-on was atorvastatin (38.1%, and 1.6%, respectively), followed by rosuvastatin (20.5%), fluvastatin (11.5%), pravastatin (10.7%); whereas lovastatin (0.4%) and simvastatin (3.7%) were $\omega_{\rm st}$ prescribed. Patients' total cholesterol levels were reduced significantly (241 \pm 57 vs 207 \pm 38 mg/dL, p < 0.0001), whereas triglyceride levels were not significantly reduced (174 \pm 86 vs 160 \pm 71 mg/dL). Around 46% cases (72 out of 243 cases) met the NCEP ATP III goals on total cholesterol level. The most common combinations used, with respect to atorvastatin, were fenofibrate (11.3%), pravastatin (9.3%), rosuvastatin (3%), gemfibrozil (2%), whereas, with regard to rosuvastati, were gemfibrozil (9%), ciprofibrate (5%), and atorvastatin (3%). Large numbers of patients were not regularly checked up or low in compliance. In conclusion, statins usage in some hospitals in Jakarta had been inappropriately used, due to metiple factors, such as, prescribers, patients' aspects, and the national health system. Therefore, in order to observe the efficacy of statins in clinical setting, a large scale study on the pattern of statin use should be conducted.

Many studies reveal that low blood cholesterol concentration substantially lowers the incidence of myocard infarct and any other cardiovascular diseases (Levine et al, 1995; Hughes 1997). The first effort offered for patients to lower their cholesterol level in blood is by changing life styles, which include reducing body weight, more vigorous daily activity and smoking cessation. However, these efforts could only reduce the cholesterol level up to 15%. For most of the cases, pharmacological approach, in the end, is considered 11 giving a specific lipid lowering drug. There are 5 classes of lipid-lowering drugs obtainable i.e. statins, niacin, bile-acids binding resins, fibrates, and cholesterol absorption inhibitor (ezetimibe) [Mahley and Bersot, 2001].

(3-OH-3-methylglutaryl-CoA reductase Statins inhibitor) are group of lipid lowering drugs, which are very effective in lowering the coronary artery incidence shown in many primary and secondary 10 vention studies. There are now at least seven types of statins, which are available in the market. The first obtainable statins are lovastatin, pravastatin and simvastatin, all of which have shown some remarkable results on lowering the incidence of cardiovascular diseases (Anonymous, 1999; LIPID, 1998; Heart Protection Study Collabora-tive Group,

Correspondence:

Dr.med.Abraham Simatupang, dr., MKes., Department of Pharmacology and Teaching Hospital, Christian University of Indonesia School of Medicine, Jakarta, Jalan Mayjen Sutoyo, Cawang Jakarta 13630, Telephone (021) 8009190, 8092524, Facsimile 8093133 Email: farmakologiuki@yahoo.com



2002; Ballantyne *et al.* 2003). The development of new generation of statins is ever increased since the last 10 years; fluvastatin, atorvastatin and rosuvastatin are some of the newly developed statins, which according to the producers are somehow more powerful and have less side effects.

Though in many controlled studies, with very rigorous protocols, statins have proved to be effective in lowering coronary heart diseases (CHDs), however, the use of statins in clinical practice especially in developing countries are not yet fully explored, although in developed country such assessment has been done recently (Packham et al, 2000). Thus, the aim of the study was to investigate the pattern of statins' use in several hospitals in Jakarta greater area.

MATERIALS AND METHODS

A cross-sectional data of medical records from May to July 2004 were taken from three private hospitals in Jakarta greater area. The inclusion criteria for selecting and collecting data are outpatients diagnosed with hypercho-lesterolemia or hyperlipidemia either with or without any other complications or accompanying diseases who are treated with statins. The statins used can be either as first choice or add-on to any other lipid lowering drugs, such as fibrates or niacin. Responder is defined as patient whose Total cholesterol level (TC) during or after treatment meet the level as it is suggested by the NCEP ATP III criteria. Statistics were used as long as data collected were appropriate using SPSS vers. 11.0

RESULTS

At first, 256 cases were collected, but, after rescrutinizing the data, for lacking of important items such as date of follow-ups, dosage, etc, only 243 cases were included for the study.

The mean of patients' age was shown in Table 1. As we see from the table, male and female

patients came from the same age group. However, there was one patient whose age was only 17 years old with total cholesterol level 243 mg/dL. She probably had a genetic type of hypercholesterolemia which could be assessed through genotyping.

The most commonly used statins as first choice and as add-on to the subsequent cases was depicted in Table 2. Atorvastatin (38.1% as first choice and 1.6% as add-on) seems to be the most prescribed statin, whereas lovastatin and simvastatin were least prescribed.

Total cholesterol (TC) and Triglycerides (TG) concentrations were depicted in Table 3 and 4. Only 84 out of 243 cases of Low-density lipoprotein cholesterol (LDL-C) level were regularly measured, whereas, the measurements of High-density lipoprotein cholesterol (HDL-C) were even more scarce (18 cases). Therefore, due to the inadequate data, both lipoprotein levels could not be shown and analyzed.

With respect to the NCEP ATP III criteria of cholesterol levels, the effect of various statins on TC and TG concentrations were depicted in Fig. 1 and 2. The percentage of patients whose TC level meet the criteria of ATP (responders) was shown in Table 5.

As it is often seen in the clinics, statins are usually prescribed in combination with other lipid-lowering drugs, such as fibrates, nicotinic acid and recently with ezetimibe, as a cholesterol absorption inhibitor. In this study, this combination was shown in Table. 6.

All statins significantly decreased the plasma TC level compared to the pretreatment level, but not for TG. The most frequently prescribed statins were atorvastatin (39.7%, 97 cases), rosuvastatin (22.5%, 55 cases), pravastatin (14.5%, 37 cases), fluvastatin (13%, 34 cases), simvastatin (3.7%, 9 cases), lovastatin (0.4%, 1 case), and the most frequent combination used for atorvastatin was fenofibrate, whereas for rosuvastatin was gemfibrozil.

Table 1. Demographic data of the patients

	1	Mal	е .	F	ema	le		Tota	1
Age (years) (Mean ± SD)	56	±	12	55	±	12	55	±	12
Number of cases		127	S.		116			243	

Table 2. The most frequently prescribed statins in the particular hospitals setting

Type of statins	As first choice	As add-on
	3.7 %	_
Simvastatin		4.5 %
Pravastatin	10.7 %	
Fluvastatin	11.5 %	2.5 %
	38.1 %	1.6 %
Atorvastatin		2.0 %
Rosuvastatin	20.5 %	22.0 70
Lovastatin	0.4 %	

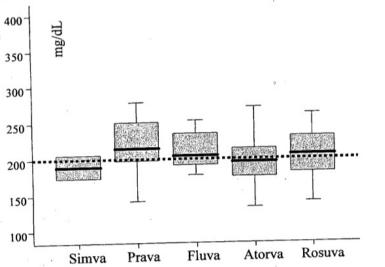


Figure 1. The effect of various statins on the level of Total Cholesterol. The dotted line shows the minimum level of TC according to the NCEP ATP III goals.

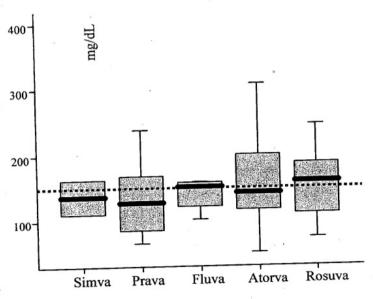


Figure 2. The effect of various statins on the level of Triglycerides. The dotted line shows the minimum level of TC according to the NCEP ATP III goals.

Table 3. The effect of various statins on total cholesterol level

Type of statins -	Total Cholesterol (mg/dL; Mean ± SD)						
Type of statuts	Pre tr	Pre treatment			During & Post treatment		
Simvastatin	226.5	±	45	190	±	22.7	
Pravastatin	220	±	40	215	±	40	
Fluvastatin	236	±	41.5	205	±	28	
Atorvastatin	227	±	52.6	196	±	35	
Rosuvastatin	247	±	109	206	±	51	
Total	241	±	57	207	±	38*	

^{*} p < 0.001

Table 4. The effect of various statins on triglycerides level

Type of stating	Triglycerides (mg/dL; Mean \pm SD)					
Type of statins —	Pre tre	atm	ent	During & Post treatment		
Simvastatin	203.5	±	45	136 ± 37		
Pravastatin	138	±	30	127 ± 74		
Fluvastatin	234	\pm	61.5	151 ± 60		
Atorvastatin	141	±	68	142 ± 68		
Rosuvastatin	176	±	61	159 ± 65		
Total	174	±	86	160 ± 71		

Table 5. The percentage of responders in accordance with the ATP III criteria

	Percentage of responder population
All type of statins	46.45% (72 out of 155 cases)
Simvastatin	0.65%
Pravastatin	3.22%
Fluvastatin	1.33%
Atorvastatin	17.42%
Rosuvastatin	5.16%
Atorva + (prava., fibrate, gemfibrozil)	0.65%, 0.65%, 0.65%, respectively

Table 6. The most lipid-lowering drug combinations used with statins

	Atorvastatin (94 cases)	Rosuvastatin (55 cases)
Fenofibrate	11.3% (11)	-
Pravastatin	9.3% (9)	-
Rosuvastatin	3.0% (3)	-
Gemfibrozil	2.0% (2)	9.0% (5)
Fluvastatin	1.0% (1)	-
Ciprofibrate	1.0% (1)	5.0% (3)
Atorvastatin	-	3.0% (2)

DISCUSSION

From Figure 1 and Table 3 we can see that TC level was significantly reduced. But, to some extent, the decrease was not yet optimal. In this study, the total cholesterol and triglyceride levels were lower compared to the pretreatment level, though only 46.45% of patients whose total cholesterol level achieved the NCEP ATP III goal (See Table 5.). In contrast, atorvastatin (17.42%) seemed to be the most significant contributor which gave the result. This result, surprisingly, is lower than the other result (Nash, 1996). Brown et al., (1998), howerer, showed that a significant number of patients treated with orvastatin reached the target LDL cholesterol level tha 15 patients treated with fluvastatin and lovastatin. In this study, atorvastatin was the most frequently prescribed drug in the three hospitals.

The results of many controlled trials on dyslipidemia indicated that CHD mortality was reduced as much as 30% to 40% when hyperholesterolemic patients were treated with moderate dose of lipid-lowering drugs. Thus, it was very important that the ultimate goal for treating patients with hypercholesterolemia was that their cholesterol level could achieve the NCEP ATP III goals.

Unfortunately according to Primatesta et al (2000), only 1 out of 50 English adults used a lipid lowering agent (30% of people with a history of cardiovascular disease and 3% of people with a 10 year risk of coronary heart disease of >30%). And this was also confirmed by Hulley (2000) and Packham et al. (2000). As shown in these studies, patients who supposed to be treated with statins accordingly received no proper treatment.

As was depicted in Table 6, there were 11 cases where combination of statins with fibrate were used. In addition, there were also combinations of two different statins, like atorvastatin with pravastatin (9 cases), and atorvastatin and rosuvastatin (3 cases). It was well docuranted elsewhere, that the combinations of statins with other lipid-lowering drugs, such as bile-acid binding resins, niacin were beneficial, but, to put two statins together in one therapy regime was not yet well practiced. Unfortunately, some drug combinations were prone to intensify their side effects. The most frequent sideeffects predicted vore myopathy which could lead to rhabdomyolysis (Duel 82t al, 1998; Garnett, 1995; Miller & Spence 1998). In this study, it was not clear whether the patients observed experienced some effects resembling myopathy, while no notices were seen in the medical record. Some studies revealed

that myopathy apparently occurred due to pharmacodynamic and pharmacokinetics interactions (Corsini *et al.*, 1999; Mahley & Bersot, 2001).

The measurement of the concentration of protein cholesterol should comprise not only total cholesterol, but LDL-C and HDL-C as well, especially for patients who had other risk factors as mentioned in NCEP ATP III criteria. In this study, quite a lot of patients had been checked only for their TC level and triglyceride level, whereas the level of HDL-C was also not properly checked. There were 28.2% (49 out of 174 patients) who had their pretreatment HDL-C level ≤ 40 mg/dL (data was not shown), which was also considered as one of the important predisposing factor for CHD (Ballantyne et al., 2003; Kreisberg, 2002; Kreisberg, 2003). Other predisposing factors, such as BMI, smoking habits, family history were not very well documented. As suggested in the NCEP ATP III guideline, all these factors should always be taken into account for the treatment of dyslipidemia.

On the other hand, many cases were difficult to retrieve due to irregular check ups or no follow-ups; therefore, these factors, at the end, gave an incomplete information on the efficacy of the respective statins. There were some possible answers to this problems, i.e. among others, lack of comprehensive information from the care providers to the patients on the importance of the continuity of the drugs prescribed, and patients refused to come for check ups due to economic backgrounds (Fairhurst & Huby, 1998; Schwed et al, 1999). Furthermore, most of the patients in Indonesia were not covered by insurance, or patients who felt better due to various reasons were refused to come for follow ups,

The choice of statins should be based on efficacy and 170st. Could the dose of a particular statin reduce the patient's LDL-C to the target level? With regards to the decrease of LDL-cholesterol level, nowadays, a combination of statins and a cholesterol absorption inhibitor i.e. ezetimibe, was proven 4 be superior compared to statins alone or statins with other lipid-lowering drugs, such as fibrates. The combina-tion of ezetimibe and simvastatin could reduce the LDL-C level up to 38% (Goldberg et al., 2004), which gave a greater proportion of patients to reach the target level according to the NCEP ATP III criteria. Cost should be the next discerning factor, if once drug treatment is initiated, it is almost always lifelong (Ulrich et al, 2000). Combination of statins and other lipid lowering drugs also had a beneficial aspect which could reduce the possibility of statins'

side effects while the statin dosage used in combination was lower than statin monothe-rapy.

The use of evidence from controlled clinical trials to support routine practice was obvious to be a key factor of achieving a cost effective health service (Van Hout and Simoons, 2001). Treatment guidelines offer the prescribers a rational way to choose and maintain their treatment for particular diseases, including hy-perlipidemia, but, nevertheless, doctors should pursue the new treas and developments in their respective areas, as in the treatment of lipid disorders. The development and use of statins were an example of the very rapid progression in the management of dyslipidemia.

CONCLUSION

A cross-sectional study of pattern use of statins in several hospital in Jakarta was conducted. Although total cholesterol levels decreased significantly, the responders rate was still small. The dose of statins (rosuvastatin, fluvastatin) needs to be increased to meet the therapeutic goal in lowering Triglyceride level (ATP III). A prospective large scale study should be performed to assess the pattern use of statins with respect to clinical settings in Indonesia, thus, the efficacy and other beneficial aspects of statins could be rigorously measured.

ACKNOWLEDGEMENT

The authors wish to thank Ms. Lien Naiborhu, Ns. Yuni Sulistyowati, for their efforts in collecting the data from the medical record. The study was funded by DIGM (German Indonesia Medical Society) and Faculty of Medicine of Universitas Kristen Indonesia.

REFERENCES

- Anonymous 1994. Randomised trial of cholesterol lowering in 4444 patients with coronary heart disease: the Scandinavian Simvastatin Survival Study (4S). Lancet. 344: 1383-1389.
- Ballantyne CM, Blazzing MA, Hunninghake DB, et al. 2003. Effect on high-density lipoprotein cholesterol of maximum dose simvastatin and atorvastatin in patients with hypercholesterolemia: Results of the Comparative HDL Efficacy and Safety Study (CHESS). Am Heart J. 46: 862-869.
- Brown AS, Bakker-Arkema RG, Yellen L, Henley RW, et al. 1998. Treating patients with documented atherosclerosis to National Cholesterol Education Program recommended low-density lipoprotein cholesterol

- goals with atorvastatin, fluvastatin, lovastatin and simvastatin. J Am Coll Cardiol; 32: 665-672.
- Corsini A, Bellosta S, Baetta R, Fumagalli R, et al. 1999. New insights into the pharmacodynamic and pharmacokinetic properties of statins. Pharmacol. Therapeut. 84: 413-428.
- Duell PB, Connor WE, Illingworth DR 1998. Rhabdomyolysis after taking atorvastatin with gemfibrozil. Am J Cardiol 81: 368-369.
- Fairhurst K, Huby G 1998. From trial data to practical knowledge: qualitative study of how general practitioners have accessed and used evidence about statin drugs in their management of hypercholesterolemia. BMJ.317:1130-1134.
- Garnett WR. 1995. Interactions with hydroxymethylglutaryl-coenzyme A reductase inhibitors. Am J Health Syst Pharm 52: 1639-1645.
- Goldberg AC, Sapre A, Liu J, Capece R, et al. Efficacy and Safety of Ezetimibe Coadminis-tered With Simvastatin in Patients With Primary Hypercholesterolemia: A Randomized, Double-Blind, Placebo-Controlled Trial. Mayo Clin Proc. 79:620-62.
- Heart Protection Study Collaborative Group 2002. MRC/ BHF Heart Protection Study of cholesterol lowering with simvastatin with 20536 high-risk individuals: a randomized placebo-controlled trial. Lancet. 360:7-22.
- Hughes K 1997. Screening for and treatment of hypercholesterolaemia A review. Annals Acad. Medic. 26:215-220.
- Hulley SB, Grady D, Browner WS 2000. Statins: underused by those who would benefit. BMJ. 321:
- Johannesson M, Jönsson B, Kjekshus J et al. 1997. Cost Effectiveness of Simvastatin Treatment to Lower Cholesterol Levels in Patients with Coronary Heart Disease. N Eng J Med. 336:332-336.
- Jones P, Kafonek S, Laurora I, Hunninghake D 1998. Comparative dose efficacy study of atorvastatin versus simvastatin, pravastatin, lovastatin, and fluvastatin in patients with hypercholesterolemia (the CURVES study). Am J Cardiol. 82: 582-587.
- Jones PH, Davidson MH, Stein EA et al. 2003. Comparison of the efficacy and safety of rosuvastatin versus atorvastatin, simvastatin, and pravastatin across doses (STELLAR* Trial). Am. J Cardiol. 92: 152-160.
- Jokubaitis LA 1996. Fluvastatin in combination with other lipid-lowering agents. Br. J Clin Pract. Suppl 77a:28-32.
- Kreisberg RA, Oberman A 2003. Medical management of Hyperlipidemia/Dyslipidemia. J Clin Endocrin Metabol. 88(6): 2445-2461.
- Kreisberg RA, Oberman A 2002. Lipids and Atherosclerosis: Lessons Learned from Randomized Controlled Trials of Lipid Lowering and Other Relevant Studies. J Clin Endocrin Metabol. 87(2): 423-437.
- Law MR, Wald NJ, Rudnicka AR 2003. Quantifying effect of statins on Low Density Lipoprotein Cholesterol, Ischaemic Heart Disease, and Stroke: Systematic Review and Meta-analysis. BMJ. 326:1-7.

- Levine GN, Keaney JF and Vita JA 1995. Cholesterol reduction in cardiovascular disease. Clinical benefits and possible mechanisms. New Engl J Med; 322: 512-521.
- Long Term Intervention with Pravastatin in Ischaemic Disease (LIPID) Study Group 1998. Prevention of cardivascular events and death with pravastatin in patients with coronary heart disease and a broad range of initial cholesterol levels. New Engl J Med; 339: 1349-57.
- Mahley RW, Bersot TP 2001. Drug Therapy for Hypercholesterolemia and Dyslipidemia in JG Hardman, LE Limbird and AG Gilman (eds.): Goddman & Gilman's the Pharmacological Basis of Therapeutics. New York: McGraw-Hill, p971-1002.

Miller DB and Spence JD 1998. Clinical pharmacokinetics of fibric acid derivatives (fibrates). Clin Pharmacokinet 34: 155-162.

- National Institute of Health 2001. Third Report of the National Cholesterol Education Program (NCEP) Expert Panel on Detection, evaluation, and treatment of high blood cholesterol in adults (Adults Treatment Panel III).
- Nash DT 1996. Meeting national cholesterol education goals in clinical practice a comparison of lovastatin and fluvastatin in primary prevention. Am J Cardiol; 78: 26-31.

- Packham C, Pearson J, Robinson J, Gray D 2000. Use of statins in general practices, 1996-8: cross-sectional study. BMJ. 320: 1583-1584.
- Primatesta P, Poulter NR 2000. Lipid concentrations and the use of lipid lowering drugs: evidence from a national cross sectional survey. BMJ. 321:322-325.
- Schwed A, Fallab CL, Burnier M, Waeber B, et al. 1999. Electronic monitoring of compliance to lipid-lowering therapy in clinical practice. J Clin Pharmacol; 39: 402-409
- Sigurdsson G, Haraldsdottir SO, Melberg TH, et al. 1998. Simvastatin compared to fluvastatin in the reduction of serum lipids and apolipoproteins in patients with ischaemic heart disease and moderate hypercholesterolaemia. Acta Cardiol; 58: 7-14.
- Stein ES 2003. The Power of Statins: Aggressive Lipid Lowering. Clin Cardiol. 26 (Suppl. III): III- 25 III 31.
- Ulrich S, Hingorani AD, Martin J, Vallance P 2000. What is the optimal age for starting lipid lowering treatment? A mathematical model. BMJ; 320: 1134-1140.
- Van Hout BA and Simoons ML 2001. Cost-effectiveness of HMG coenzyme reductase inhibitors. Whom to treat? European Heart Journal 22, 751–761.
- White HD, Simes J, Anderson ME, et al. 2000. Pravastatin Therapy and the Risk of Stroke. N Eng J Med. 343:317-26

Pattern of stalin use in several Hospitals in Jakarta. A cross sectional study

Seci	ioriai study				
ORIGIN	ALITY REPORT				
8 SIMILA	% ARITY INDEX	5% INTERNET SOURCES	4% PUBLICATIONS	5% STUDENT P	APERS
PRIMAR	RY SOURCES				
1	dokumer Internet Sourc	•			1%
2	www.bm Internet Source				1%
3	Submitte Student Paper	ed to UIN Syarif F	lidayatullah Ja	karta	1%
4	lowering	"Effects of initial therapy on vasc ristics", Atherosc	ular wall	lipid-	1%
5	id.scribd Internet Sourc				1%
6	repositor Internet Sourc	rio.unesp.br			1%
7	atherosc program	A.S "Treating pa lerosis to national recommended lot rol goals with ato	al cholesterol e ow-density-lipo	ducation protein	<1%

lovastatin and simvastatin", Journal of the American College of Cardiology, 199809

Publication

8	Stefania Lamon-Fava. "Effects of Statins on HDL Metabolism", High Density Lipoproteins Dyslipidemia and Coronary Heart Disease, 2010 Publication	<1%
9	Corsini, A "New insights into the pharmacodynamic and pharmacokinetic properties of statins", Pharmacology and Therapeutics, 199912 Publication	<1%
10	Submitted to University of the Western Cape Student Paper	<1%
11	Submitted to University College London Student Paper	<1%
12	stroke.ahajournals.org Internet Source	<1%
13	www.pubmedcentral.nih.gov Internet Source	<1%
14	Submitted to Adtalem Global Education Student Paper	<1%
15	Pedro J. Tárraga-López, Ángel Celada- Rodríguez, Miguel Cerdán-Oliver, Juan Solera- Albero et al. "A pharmacoeconomic evaluation	<1%

of statins in the treatment of hypercholesterolaemia in the primary care setting in Spain", PharmacoEconomics, 2012 Publication

16

17

Submitted to University of Bridgeport

Student Paper

Peter H. Jones. "Dyslipidemia in Older Adults", The American Journal of Geriatric Cardiology, 2007

<1_%

Publication

Exclude quotes

On

Exclude matches

Off

Exclude bibliography

On