Utilization of Tofu Wastewater for The Growth of Red Spinach (Alternanteraamoenavoss) in Floating Raft Hydroponic Cultures

by Nunu Nur

Submission date: 18-May-2020 03:56PM (UTC+0700)

Submission ID: 1326890208

File name: Utilization of Tofu Wastewater for The Growth of Red Spinach.pdf (660.22K)

Word count: 3763

Character count: 19841

PAPER · OPEN ACCESS

Utilization of Tofu Wastewater for The Growth of Red Spinach (*Alternanteraamoenavoss*) in Floating Raft Hydroponic Cultures

11 To cite this article: W Anggraini et al 2020 J. Phys.: Conf. Ser. 1467 012005

View the article online for updates and enhancements.



IOP ebooks™

Bringing together innovative digital publishing with leading authors from the global scientific community.

Start exploring the collection-download the first chapter of every title for free.

This content was downloaded from IP address 114.5.252.190 on 27/03/2020 at 02:39

Utilization of Tofu Wastewater for The Growth of Red Spinach (*Alternanteraamoenavoss*) in Floating Raft Hydroponic Cultures

W Anggraini¹, M Zulfa¹, N N Prihantini², F Batubara³, Ririn Indriyani¹

*wellyanggraini29@gmail.com

Abstract. This study aimed to determine the effect of giving liquid tofu fertilizer to the growth and yield of red spinach plants (Alternanteraamoenavoss) with floating raft hydroponic techniques. Research on red spinach growth parameters was carried out at Horti Park Lampung. The method used in this study was Complete Random Design (CRD) consisting of 4 concentration P0 (0% AB Mix), P1 (30%), P2 (45%) and P3 (60%) and 3 replications. The study was conducted for 4 weeks. Measurements and observations are carried out 4 times, i.e. every 1 week. The parameters measured were stem height, number of leaves, leaf width, root length. Then, the data analysis was performed using One Way ANOVA on SPSS 17, and register later with the LDS test at the level of 5% significance. The results showed that tofu wastewater available at P3 maintenance (60%) was significantly different from other treatments, and at the same time discussed liquid waste which was known at the time of preparation of P1 (30%) because, it did not depend on nutrients contained in inside, so it causes less growth, compared to the implementation of P0 (0%), P2 (45%) and P3 (60%).

1. Introduction

Tofu is one of the most popular side dishes in Indonesia. Indonesia tofu cor 4 imption per capita reached 7,039 kg/person with a growth rate of 0,09 % in 2013, with the average 84.000 tofu factories ranging from the household in Indonesia and became domestic industria [1]. With production, tofu is more than 2,56 million tons per day [2]. But, most industries haven't a waste treatment facility. Until not 12 early all tofu factories do not perform good waste management [3].

Industrial tofu waste consists of two wastes, liquid, and solid wastes. The tofu liquid waste is the biggest part of the tofu's waste and potentially contaminates the envalonment [4]. An average of 20 million m³/year of liquid waste each of the tofu industry produces. The liquid wastes from the tofu industries are generally 4 scharged and surely disrupt the biotic and abiotic lives in water. So, the liquid waste from tofu without any treatment might cause the death of water organisms, causing damage to river ecosystems 14 d harm to humans [1].

The waste waster of the tofu industry contains high organic ingredients, especially proteins and amino acids, contain high BOD, COD and TSS [5]. Tofu liquid waste contains high organic matter. These organic compounds can be in the form of protein that is 40-60%, carbohydrates 25-50%, oil,

¹Universitas Islam Negeri Raden Intan Lampung, Lampung, Indonesia

²Departemen Biokimia, Fakultas Kedokteran, Universitas Kristen Indonesia, Indonesia

³Departemen Biomedik, Fakultas Kedokteran, Universitas Kristen Indonesia, Indonesia

IOP Conf. Series: Journal of Physics: Conf. Series 1467 (2020) 012005 doi:10.1088/1742-6596/1467/1/012005

10

and fat 10%, and have nutrients of N, P, K, Ca, Mg, and Fe [6]. Tofu wastewater contains organic subgrances that can cause the rapid growth of microbes in the water [3].

Because tofu wastewater (TW) is rich in biodegradable organic nutrients, many studies have been devoted to the use of biological methods to achieve the biotransformation of TW. For example, TW was utilized as a low-cost and available alternative medium for the production of vitamin B12 and lactic acid by microbial fermentation [7]. The waste from tofu production can be used as biogas [8], snacks, fodder and most potentially can be fertilizers [1].

Fertilizer most popular in plant growth. A survey in Wayharong Village, Waylima Subdistrict, Pesawaran District, Lampung, there was much regular tofu liquid wastes is reused to be something useful and is used to overcome environmental pollution that occurs as an organic fertilizer for the growth of various types of plants. So that later it will produce optimal plant growth. Like red spinach plants (Alternanteraamoenavoss).

Red spinach (*Alternanteraamoenavoss*) is a vegetable that has high nutrition and is especially favored by the people of Indonesia. Red spinach is the most popular vegetable species after green spinach, the nutritional superiority of red spinach vegetables, especially in the content of vitamin C, thiamine amino acid and riboflavin niacin. After that, red spinach is also rich in minerals. Furthermore, in red spinach has vitamin A which is (β -carotene) reaches 80-90%, β -carotene is provitamin A which is very important for the formation of vitamin A which functions as an antioxidant, the antioxidant is a class of terpenes biochemically composed by 8 isoprene groups. Therefore, red spinach plants are also rich in other minerals such as magnesium, zinc (zinc), potassium and phosphorus.[9] The spinach can be phytoremediation for waste water [10]. Red spinach can grow in soil media or hydroponic media. Hydroponics is a good growth media for the plant.

Hydroponics is farming cultivation by utilizing water without using soil which emphasizes the nutritional needs of plants. hydroponic farming methods that have been developed for 45 years. Plants planted in water are equipped with a solution of food or nutrients. Cultivations cultivate using the best water in a place where only one or two plants are planted with a high level of hydrogen content, which will make the content that is alkaline one level of low hydrogen content makes the content acidic.

This study uses red spinach because red spinach is easier in the process of planting. The period of planting, phytoremediation plant also have good nutrition and is beneficial for human health. These researchers want to add knowledge about a red spinach plant (*Alternanteraamoenavoss*) in addition to using tofu liquid waste fertilizer. Growth in red spinach (*Alternanteraamoenavoss*) management can use soil media or hydroponic media in floating raft hydroponic media.

Research Method

This study used a Completely Randomized Design (CRD) consisting of 4 concentration treatments, namely 30%, 45%, 60%, and 1 control using AB mix nutrition for each treatment 3 times repetition of nutrient solutions derived from liquid waste tofu which had been fermented into organic fertilizer for 10 days. The experimental units are as follows:

- K0: Control the maintenance of nutritional standards using a mixture of AB (nutrition).
- K1: 30% concentration using 300 tofu industrial nutrients / Liquid water waste (300 ml of liquid tofu waste fertilizer + 700 ordinary water).
- K2: 45% concentration uses nutrients from 450 / tofu liquid fertilizer industry (450 ml of liquid wastewater fertilizer know + 550 ordinary water).
- K3: 60% concentration uses nutrients from 600 / liquid fertilizer tofu industry (600 ml of liquid fertilizer know + 400 ordinary water).

Parameters in this study concluded stem height, number of leaves, leaf width, root length. Analysis data consist of Normality test, homogeneity test, one-way ANOVA test, LDS test, level 5%, with SPSS 17.

doi:10.1088/1742-6596/1467/1/012005



3. Results And Discussion

3.1 Result

3.1.1 Growth of Red Spinach Plants (Alternanthera Amoena Voss).

3.1.1.1 Stem Height

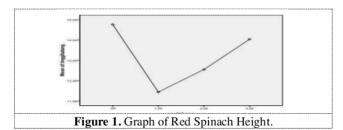
The results of measurements of stem height that have been given to fu industry waste fertilizer in various sizes, which can be seen in the ANOVA test on attachment data page 72, then tested using LSD 5% data for 4 weeks, the following table can be considered:

Table 1. Advanced LSD Test Results at Level 5%.

Treatments	Average (cm)	
P0	14,7625a	
P1	11,4417 ^b	
P2	12,5500°	
Р3	14,0350 ^d	

Explanation: the results above are followed by letters that do not indicate the same as different.

The results of the LSD test with a level of 5% showed the effect of the statement of tofu using liquid fertilizer with those that were not the same using tofu liquid fertilizer, P0 (0%), P1 (30%), P2 (45%) and P3 (60%) showed significantly different. Red spinach plants in the calculation of stem height have a significant value, namely P = 0.522 (P > 0.05).



The graph above shows the difference in stem height in the treated red spinach plants between PO (0%), P1 (30%), P2 (45%) and P3 (60%). Namely, the treatment at PO (0%) shows the highest compared to the treatment between P2 (45%), P3 (60%) and the lowest treatment P1 (30%). The low treatment P1 (30%) is due to the lack of nutrients contained in it, so the growth is less than the treatment between P0 (0%), P2 (45%) and P3 (60%).

3.1.1.2 Number of Leaves

IOP Conf. Series: Journal of Physics: Conf. Series 1467 (2020) 012005 doi:10.1088/1742-6596/1467/1/012005

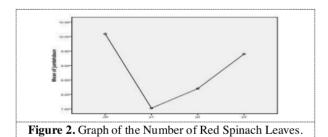
The results of the research that has been done with the calculation of ANOVA test in appendix p. 74, and continued by LDS at 5% are obtained from the average data on the number of leaves of red spinach plants, the following table can be considered

Table 2. Advanced LSD Test Results at Level 5%.

Treatments	Average (cm)		
P0	10.0933 ^a		
P1	7.5267 ^b		
P2	8.2033°		
P3	9.3967 ^d		

Explanation: the results above are followed by letters that do not indicate the same as different.

The results of the LSD test with a level of 5% sheet the effect of the treatment of tofu liquid fertilizer with non-equal use of liquid tofu fertilizer, P0 (0%), P1 (30%), P2 (45%) and P3 (60%) showed significantly different. Red spinach plants in the calculation of the number of leaves have a significant value, namely P = 0.179 (P > 0.05).



The 3ph above shows the difference in the number of leaves in the red spinach plants treated between P0 (0%), P1 (30%), P2 (45%) and P3 (60%). Namely, the treatment between P0 (0%) and P3 (60%) shows the highest, compared to the treatment between P1 (30%) and P2 (45%). This is because, the treatment at P0 (0%) and P3 (60%) gives the best results on the number of leaves, where the Nitrogen and Potassium elements in plants are very important. If the leaves grow well enough and affect the number of leaves and the quality of a plant.

3.1.1.3 Leaf Width

The results of the research that have been done with the calculation of the ANOVA test in appendix p. 76, and continued by LDS at the level of 5% were obtained from the data of the width of the red spinach plant leaves, the following table can be considered:

Table 3. Advanced LSD Test Results at Level 5%.

Treatments	Average (cm)
P0	5.1667ª
P1	3.4300^{b}
P2	4.4867°

doi:10.1088/1742-6596/1467/1/012005

Р3 5.4033d

Explanation: the results above are followed by letters that do not indicate the same as different.

The results of the LSD test with a level of 5% she effect of the treatment of tofu liquid fertilizer with non-equal use of liquid tofu fertilizer, P0 (0%), P1 (30%), P2 (45%) and P3 (60%) showed significantly different. Red spinach plants in the calculation of leaf width have a significant value, namely P = 0.663 (P > 0.05).

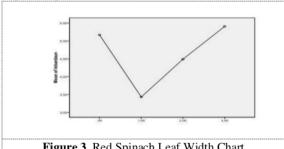


Figure 3. Red Spinach Leaf Width Chart

The graph above shows the difference in leaf width in the treated red spinach plants between PO (0%), P1 (30%), P2 (45%) and P3 (60%). Where in P3 (60%) shows the highest compared to the treatment between P0 (0%), P1 (30%), and P2 (45%). Thus, the treatment of P3 (60%) nutrients contained in tofu industrial waste fertilizer influences the width of the leaves, especially Nitrogen, phosphorus, and potassium. Hormones as a regulation of growth and water are also needed for leaf tissue cells, so the treatment between P3 (60%) gives different results.

3.1.1.4 Root Length

From the results of the research that has been done by calculating the ANOVA test in appendix p. 78, and continued with LDS at the 5% level obtained from the data of the root length of the red spinach plant, the following table can be considered:

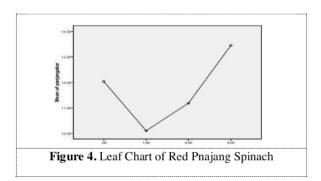
Table 4. Advanced LSD Test Results at Level 5%.

Treatments	Average (cm)
P0	12.0333a
P1	$10.1000^{\rm b}$
P2	11.1833°
Р3	13 6917 ^d

Explanation: the results above are followed by letters that do not indicate the same as different.

The results of the LSD test with a level of 5% shaded the effect of the treatment of tofu liquid fertilizer with non-equal use of liquid tofu fertilizer, P0 (0%), P1 (30%), P2 (45%) and P3 (60%) showed significantly different. Red spinach plants in the calculation of root length have a significant value, namely P = 0.457 (P > 0.05).

doi:10.1088/1742-6596/1467/1/012005



The soph above shows the difference in root length in red spinach plants between treatments between $\overline{P0}$ (0%), P1 (30%), P2 (45%) and P3 (60%). Where in P3 (60%) shows the highest compared to the treatment between P0 (0%), P1 (30%), and P2 (45%). This is because the treatment in P3 (60%) of nutrients contained is very sufficient for the growth of red spinach.

3.2Discussions

The results have been shown that the stem height in handling P0 (0%), P3 (60%), and P2 (45%) gave the best results, this resulted in not being fulfilled. However, it was significantly different from the treatment of P1 (30%). The growth was not optimal, this was due to the lack of nutrients [11]. The number of leaves in this study best results in the treatment of AB mix and the concentration in the treatment of tofu liquid waste which showed the highest amount of leaves in better plants, compared to treatment P1 (30%).

P0 (0%) and P3 (60%) concentrations contain sufficient nutrients compared to other concentrations of waste. The nutritional content of BOD, COD, K, N, and pH in tofu liquid waste fermentation can meet SNI 19-7030-2004 standards for the quality of organic fertilizer that was similar to the research by Dianursanti in which tofu wastewater after cultivation similar with Indonesian government standard [12]. Similar research was recorded by Syeda Azeem Unnisa, in which liquid water from food waste consists Nitrogen 1,15% [13] and by Henny Setiawati, in which liquid whey waste consists C, N, P2O5, and K₂O or called Potassium [14]. The nitrogen content for growth functions as enlarging, increasing, greening vegetative growth, i.e. plants, especially bleaves. A similar observation was recorded by Christina Diana, in which effect liquid wastewater from tofu waste can be a significant increase in the growth for stem height *Theobroma cacao* L in concentration 80 ml/kg [15].

Growth in leaves is vegetative growth, where the nitrogen and potassium elements in plants play an important role in photosynthetic. That many nutrients in it have been specially formulated from mineral salts that dissolve water, contains important nutrients needed by plants to grow and develop so that the stem height and quantity and the optimal result are compared to treatment P1 (30%), P2 (45%) P3 (60% tofu liquid 16 ste fertilizer). Similar research was recorded by Hadiyanto, in which the nutrient in tofu liquid water can be used to replace the external nutrients add to the medium [16]. So, the metabolism in a plant can be optimal.

Leaf within the treatment of P3 (60%) liquid waste fertilizer knew the best yield compared to the treatment. Increasing the width of the leaf begins at the base of the leaf laterally, so that the surrounding apex meristem is a submarginal starter with anticlinal division repeatedly called the meristem board. Nutrient content affects leaf width and number of leaves, especially Nitrogen, phosphorus, and potassium. 15e content of nitrogen (N) is the formation of chlorophyll and nutrients that play a role in [13] 17]. Potassium is vital to photosynthesis, protein synthesis and many other functions in plants. Potassium is known as the "quality nutrient" because of its important effect on factors such as size, shape, color, taste, shelf life and other quality-related measurements [18].

doi:10.1088/1742-6596/1467/1/012005

The treatment that experienced the best root length growth by knowing nutrient wastewater in the treatment of P3 (60%) compared to the treatment of P0 (0%) among other treatments showed that fermented liquid organic fertilizer knew a significant effect on root length in red spinach plants. Potassium in fertilizer can increase root growth and improves drought tolerance [18]. At the root that functions to absorb water and nutrients (minerals). The plant will die without nutrients, especially protein. To survive, plants need water and nutrients, plants absorb water and nutrients from the water using their roots.

The liquid waste fertilizer knows that the concentration of P3 (60%) has been able to meet the availability and uptake of nutrients by plants and is used for growth in plants. In addition to improving chemical properties, the provision of tofu liquid waste as organic fertilizer can also improve the physical and biological properties of plants [19]. Similar research was recorded by Dianursanti, in which tofu wastewater can be medium concentrations ause consist of ammonium ion and phosphate ion that 5 n be used directly in metabolism. The ammonium ion is needed in the photosynthetic process. Phosphate ion in the medium needed for energy metabolism, cell membrane stabilization, carbohydrate biosynthesis, amino acid biosynthesis, and cell replication. If photosynthesis product is decreasing, carbohydrate left in microalgae after respiration process will not be sufficient for cell replication [12].

4. Conclusion

The treatment using tofu liquid waste fertilizer affects the growth of red spinach plants alternanthera Amoena Voss) in the floating raft hydroponic technique which is a parameter of stem height, number of leaves, leaf width and root length.

The highest treatment of organic fertilizer fermentation knows fermentation in the growth of red spinach plants (Alternanthera Amoena Voss) is P3 (60% waste ie 600 ml liquid waste of tofu fertilizer + 400 liquid fertilizer nutrients) equal to treatment P0 (a mixture of 0% AB). Significantly differal in treatment P1 (30%), in treatment P1 (30%) plants were stated to be less optimal in their growth, due to the lack of nutrients contained in water in the growth of red spinach. However, in treatment P2 (45%) there was no significant difference in the parameters of stem height, leaf number, leaf width, and root length.

References

- Faisal, M. et.all2016Treatment Utilization of Industrial Tofu Waste in Indonesia Asian Journal of Chemistry 28 3
- Levina, Evellia2016 Biogas from tofu waste for combating fuel crisis and environmental damagein IndonesiaAPEC Youth Scientist Journa. 18 1
- Seroja, RomiHefni effendi, sigithariyadi 2018 Tofu waste water treatment using vetiver grass (Vetiveriazizaniodies) and zeliac Applied water science. 8 2
- Setiawati, Henny 2017 Fermentation of whey waste as organic liquid fertilizier [4] "pucafu" Agrotech Journal ATJ. 2 2
- MochRevandra, [5] Soeprijanto, Vicky AditiaTristanto, ErvinaRosanitaRohmah, HaritsEkaFebriant 2019 The Use of Liquid Waste of Tofu Industry for Biogas Production Using an Anaerobic Digester Prosiding Seminar Nasional Teknik Kimia
- SN, Amalia E. Prihastanti, and ED Hastuti 2018 Effect of the combination of tofu liquid waste and plant media of sago waste on the grwoth of cayenne (Capsicum frustescens) Journal of Physics:Conf. Series, 1217 1
- Wang, Feifeiet.all. 2019 Integrated biorefinery strategy for tofu wastewater biotransformation [7] and biomass valorization with the filamentous microalga Tribonema minus, Bioresource Technology Journal Pre-Proof Bioresource Technology. 292 4
- Rahmat, Budi, TediHartoyo and Yaya Sunarya 2014 Biogas Production from tofu liquid waste [8]

IOP Conf. Series: Journal of Physics: Conf. Series 1467 (2020) 012005 doi:10.1088/1742-6596/1467/1/012005

- on treatmen agriculture waste American Journal of Agricultural and Biologicaal Science. 9 2
- [9] IvonasariKuntariDewi 2016 Growth of Red Spinach Plants (Amaranthus tricolor L) by Hydroponics Using Organic Cow Cattle Media and Liquid Goat Liquid Organic FertilizerScientific Publication. 2 3
- [10] Effendi, Hefni. Romiseroja, and sigidhariyadi 2019 Response surface method application in tofu production liquid waste water *Indonesian Journal hemistry*. 19 2 298-304
- [11] Leghari, Shah Jahan et.all 2016 Role of Nitrogen for plant growth and developmentAdvantes In Environmental Biology. 10 9
- [12] Dianursanti, et.all.2014 Industrial Tofu wastewater as a cultivation medium of microalgae Chlorella vulgaris Conference and exhibition Indonesia Renewable Energy and Energy Con servation, 47 56-61
- [13] Unnisa, Syeda Azeem 2015 Liquid fertilizier from food waste-a sustainable approach International Research Journal of Environment Sciences. 4 8
- [14] Setiawati, Henny 2017 Fermentation of whey waste as organic liquid fertilizier "pucafu", Agrotech Journal ATJ. 2 2
- [15] Desiana, Christiana, et. All 2013 Pengaruh pupuk organic cair urin sapi dan limbah tahu terhadap pertumbuhan bibit kakao (Theobroma cacao L.) Jurnal Agrotek Tapioka. 11
- [16] Hadiyanto 2017 Ozone application for tofu waste water treatment and its utilisation for medium growth of microalgae Spirulina sp.E3S Web of conference ICENIS. 31 1 1-4
- [17] Ambong, Sopiahet.all2016Producing fertilizier from food waste recycling using berkeley and bokashi methodInternational Scientific Research Journal. 72 4
- [18] Hamid, Hazren A., et.all 2019 Development of organic fertilizier from food waste by compositing in UTHM campus Pagoh Journal of Applied Chemistry and Natural Resources.
 1 1
- [19] Aris, Sutrisno 2015 Fermented tofu wastewater uses EM4 as an alternative hydroponic nutrient and its application to green mustard (Brassica Juncea Var. Tosakan) Lenterabio Journal. 4 1

Acknowledgments

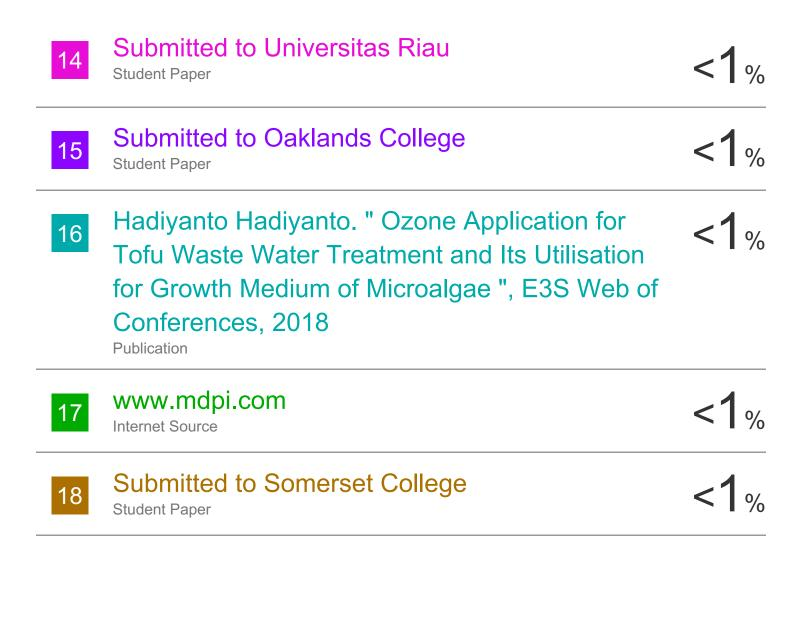
The completion of this study the author would like to thank as much as possible to the tofu factory of Way Harong Village, Way Lima District, Pesawaran District which has provided an opportunity for researchers to conduct research.

Utilization of Tofu Wastewater for The Growth of Red Spinach (Alternanteraamoenavoss) in Floating Raft Hydroponic Cultures

	ALITY REPORT	moenavoss) in Fi	pating Raft Hyd	iroponic Cuiti	ures
2	4% ARITY INDEX	13% INTERNET SOURCES	20% PUBLICATIONS	10% STUDENT PA	PERS
PRIMAR 1	"Preface Series, 2	", Journal of Phy 2020	sics: Conferen	ce	5%
2	Submitte Student Paper	ed to Universitas	Diponegoro		3%
3	repositor Internet Source	ry.radenintan.ac.i	id		2%
4	www.asi	anjournalofchem ^e	istry.co.in		2%
5	Mohama Abdullah Cultivatio	anti, Baharudin Tad Teguh Gumela i. "Industrial Tofu on Medium of Mid , Energy Procedi	ar, Taufik Hiday Wastewater a croalgae Chlor	yat s a	2%
6	•	U Qoniah, A Ulm ta, I Sugiharta. "	•	•	2%

Hydroponic Nutrition for Lettuce (L.) ", Journal of Physics: Conference Series, 2020

7	Feifei Wang, Baoyan Gao, Min Su, Chenming Dai, Luodong Huang, Chengwu Zhang. "Integrated biorefinery strategy for tofu wastewater biotransformation and biomass valorization with the filamentous microalga Tribonema minus", Bioresource Technology, 2019 Publication	2%
8	S N Amalia, E Prihastanti, E D Hastuti. "Effect of the combination of tofu liquid waste and plant media of sago waste on the growth of cayenne (L.) ", Journal of Physics: Conference Series, 2019 Publication	1%
9	repository.uin-malang.ac.id Internet Source	1%
10	link.springer.com Internet Source	1%
11	Submitted to Universitas Negeri Surabaya The State University of Surabaya Student Paper	1%
12	media.neliti.com Internet Source	1%
13	Submitted to Mansoura University Student Paper	1%



Exclude quotes On Exclude matches Off

Exclude bibliography On